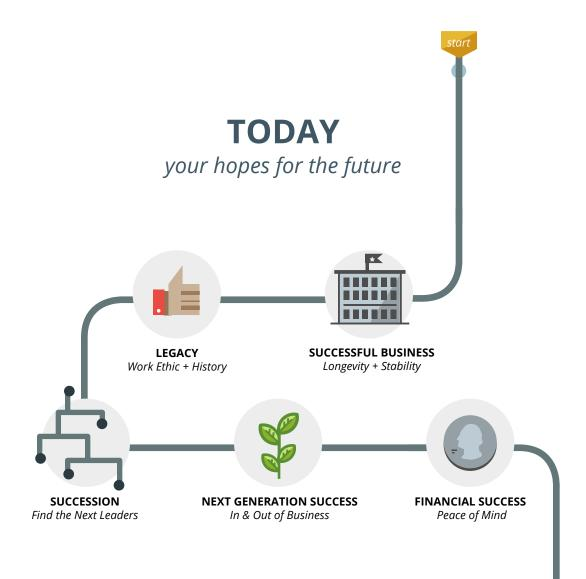


THE LANDMINE DETECTION MAP

Problems in the family business can erupt so quickly and cause irreparable damage to both the business and the family before anyone has time to think.

Family members should use this map to discover what areas to start working on right away if they want the family business to survive. Smart families know it's better to face the issues proactively rather than wait for the bomb to go off.



THE REALITY

of what happens

POTENTIAL LANDMINES CAN APPEAR IN MANY FACETS OF LIFE.
THESE THREATEN TO DESTROY HEALTHY RELATIONSHIPS
AND SHOULD BE HANDLED WITH EXTREME CAUTION.



HEALTH

Mental Health Disorders Addiction Poor Work Ethic/Vitality

IN-LAW DRAMA

Miscommunication Unreal Expectations Undermining Family Divorce

NEXT-GEN ISSUES

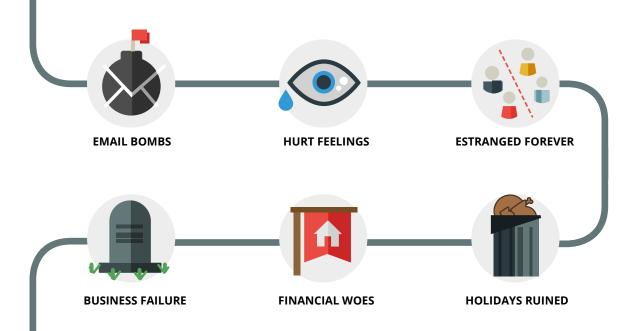
Bad Behavior Entitlement Raised Differently III-Prepared to Join

SIBLING FIGHTING

Unhealthy Rivalry
Past History Issues
Personality Differences
Different Visions

TROUBLE

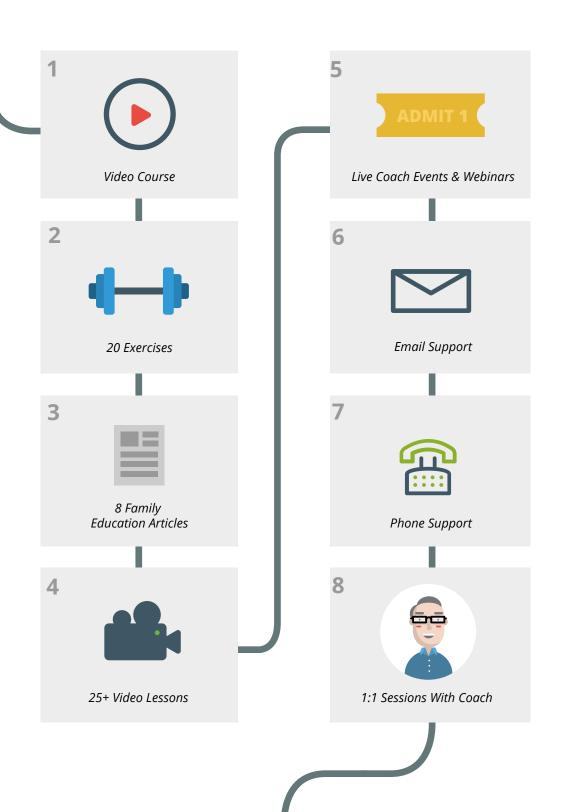
can erupt quickly if landmines are triggered



A PROVEN PROCESS

you can follow

WITH MY FAMILY BUSINESS COACHING SYSTEM™ YOUR FAMILY WILL HAVE THE TOOLS & SUPPORT NEEDED TO BE A LONG-LASTING BUSINESS FAMILY.



COMMUNICATION VENUES FOR SKILL BUILDING



Daily Huddles



Monthly Dinners



Quarterly Reviews



Annual Family Retreat

THE RESULT?





AN INTACT FAMILY

and a successful future

This game plan is the first step in repairing your family business.

GET COACH PETE'S FAMILY BUSINESS COACHING SYSTEM

https://familybusinessperformance.com (602) 952-9015